
# Protecting the Public Purse Fraud Briefing 2013

**Winchester City Council** 





#### **Agenda**

- Introduction and purpose of your Fraud Briefing
- Protecting the Public Purse (PPP) 2013 report national picture
- Interpreting fraud detection results
- The local picture
- Questions?

#### And do not forget

- -Checklist for those charged with governance (Appendix 2 of PPP 2013)
- -Questions councillors may want to ask/consider (Appendix 3 of PPP 2013)



#### Introduction

- Fraud costs local government in England over £2 billion per year (source: National Fraud Authority)
- Fraud is never a victimless crime
- Councillors have an important role in the fight against fraud





### Purpose of Fraud Briefing at your council

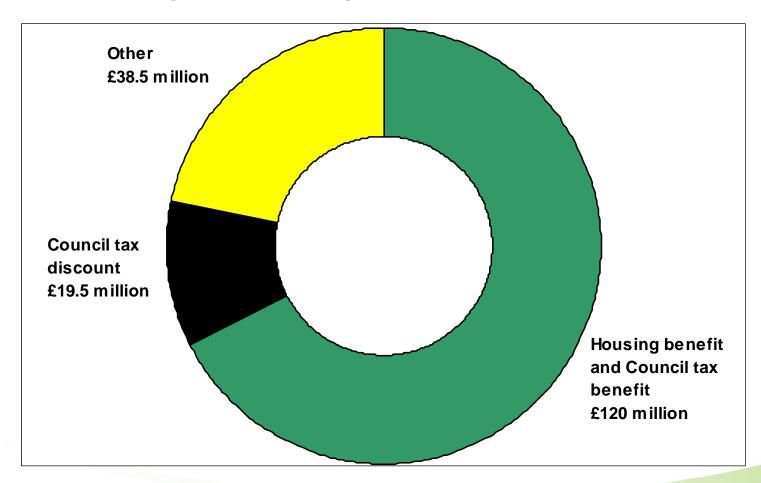
 Opportunity for councillors to consider fraud detection performance, compared to similar local authorities

- Reviews current counter fraud strategy and priorities
- Discuss local and national fraud risks

Reflect local priorities in a proportionate response to those risks



## National Picture 2012/13 Total cases detected 107,000, with a value of £178 million (excluding social housing fraud)



Nationally, the number of detected frauds has fallen by 14% since 2011/12 and the value by less than 1%

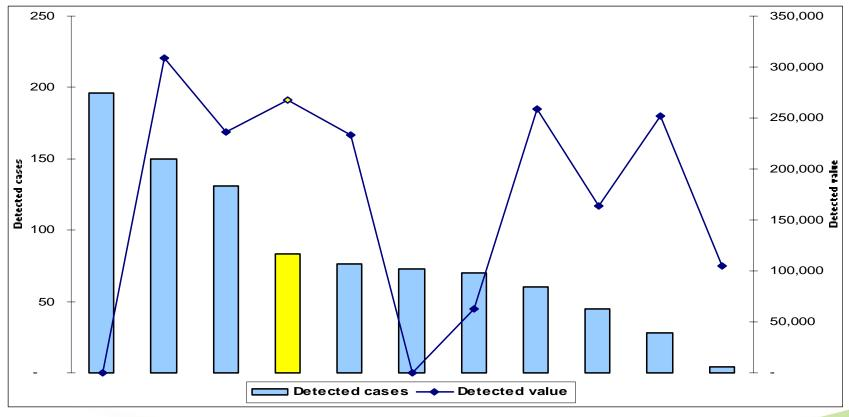


#### Interpreting fraud detection results

- Contextual and comparative information needed to interpret results
- Detected fraud is indicative, not definitive, of counter fraud performance (Prevention and deterrence should not be overlooked)
- No fraud detected does not mean no fraud committed (Fraud will always be attempted and even with the best prevention measures some will succeed)
- Councils who look for fraud, and look in the right way, will find fraud (There is no such thing as a small fraud, just a fraud that has been detected early)



# The local picture How your council compares to other district councils in your county area Total detected cases and value 2012/13

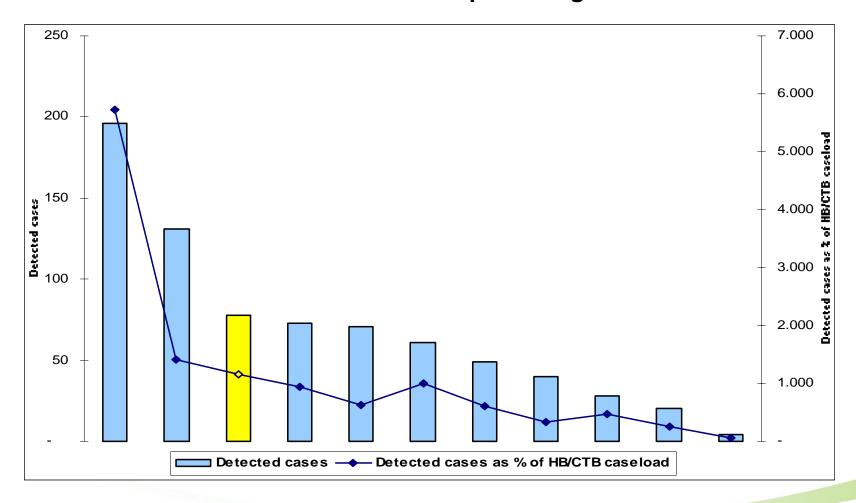


Winchester detected: 83 cases, valued at £267,527

DC average for your county area: 83 cases, valued at £171,657



### District councils in your county area 2012/13 Housing benefit (HB) and Council tax benefit (CTB) fraud Detected cases and detected cases as a percentage of HB/CTB caseload

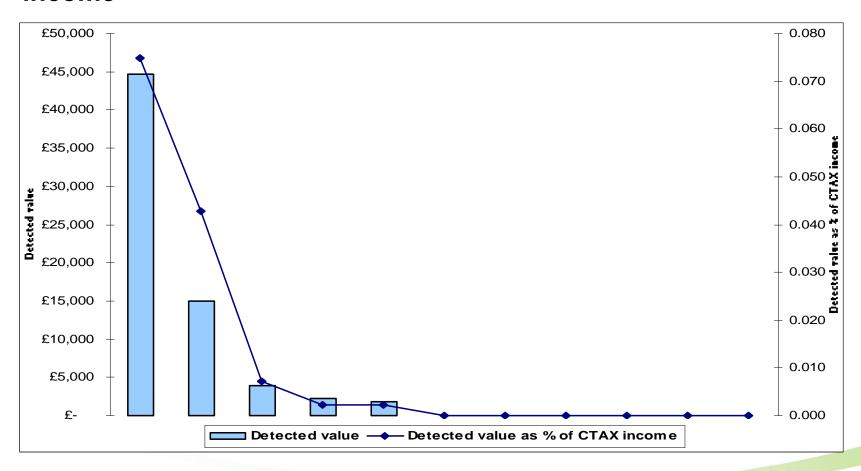


Winchester detected: 78 cases, valued at £215,631

DC average for your county area: 68 cases, valued at £160,791



## District councils in your county area 2012/13 Council tax (CTAX) discount fraud Detected value and detected value as a percentage of council tax income



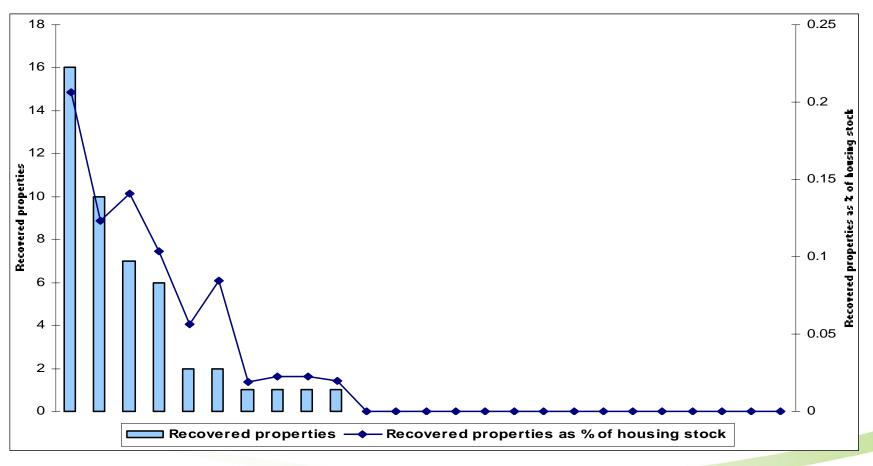
Winchester detected: no cases

DC average for your county area: 14 cases, valued at £6,148



### South East region - district councils with housing stock 2012/13 Social housing fraud

Properties recovered and properties recovered as a percentage of housing stock

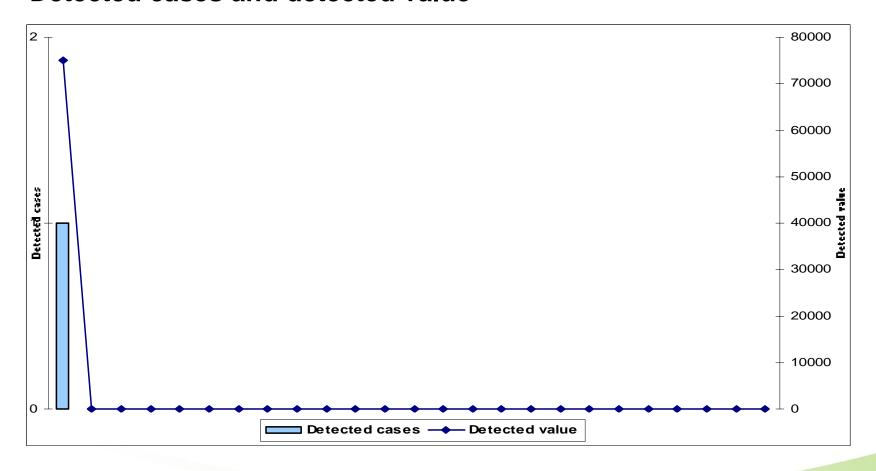


Winchester recovered: no properties

South East regional average: 2 properties



### South East region - district councils with housing stock 2012/13 Right to buy fraud Detected cases and detected value



Winchester detected: no cases

South East region total detected 1 case, valued at £75,000

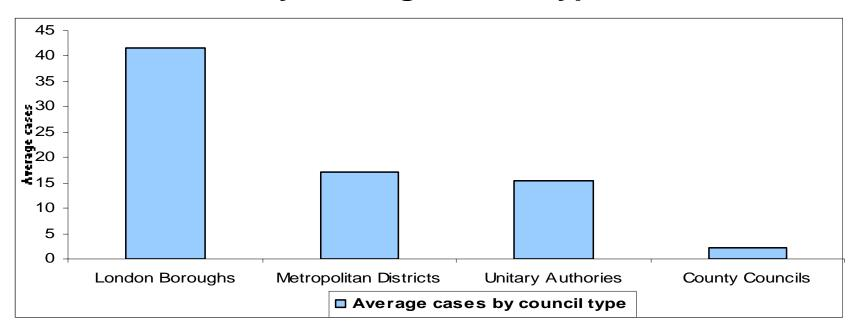


### Winchester City Council Other frauds

- Procurement: no cases
   (Ave per DC in your county area: no cases
   Total for all local government bodies in your region: 16 cases, valued at £314,167)
- Insurance: 3 cases, valued at £42,296
   (Ave per DC in your county area: <1 case, valued at £3,845</li>
   Total for all local government bodies in your region: 14 cases, valued at £1,048,852)
- Economic & Third sector: no cases
   (Ave per DC in your county area: no cases
   Total for all local government bodies in your region: 4 cases, valued at £6,000)
- Internal fraud: no cases
   (Ave per DC in your county area: 1 case, valued at £360
   Total for all local government bodies in your region: 140 cases, valued at £1,867,550)

Correctly recording fraud levels is a central element in assessing fraud risk It is best practice to record the financial value of each detected case

### Disabled parking (Blue Badge) fraud Detected cases by issuing council type



#### In two-tier areas:

- county councils have administrative responsibility for issuing blue badges
- district councils face reduced car parking income as a result of the fraudulent abuse of blue badges.



### Any questions?



